


Pre-Terminated MTP® Harness Assembly

Ruggedised Harnesses or Fan-outs, as they're sometimes known, allow the direct connection between MTP® adapters and other connector types.

Typical use for these assemblies is for QSFP 40G SR4 connectivity where the break-out units split into 8x fibres or 4x 10G channels and are interoperable between differing QFSP manufacturers. Other configurations are MTP® 12/24 fibre into 12/24 sub-unit tails. The harnesses can even be made with up to 24x LC Simplex Elite connectors at both ends of the assembly. They enable direct patching from the MTP® port on the switch to MTP® Cassettes and are readily available to custom length at short notice.

LC simplex and duplex are the most popular though mini-LC (mSFP) with its 5.25mm pitch, plus other conventional connector types such as SC, ST or FC/PC are also available. There are also a choice of strain relief boots; flexi-boot, short or standard options. The Flexi-boot not only provides the smallest bend radius it also reduces the need for cable management as the boot is simply positioned into the desired direction and is retained by the in-built steel wire. The LC HD Uni-Boot is our most compact solution



which provides two fibres into a single tube with the added benefit of a switchable LC pull tab enabling removal of the connector without disturbing neighbouring ports. The switchable function allows for changing of polarity of the LC connector post manufacture.

LCHDS connectors must be used within a fully populated Lite Linke cassette as LC's are stackable adapters which are used to reach the highest density. MTP® harnesses are manufactured in the UK using the highest quality components.

Features & Benefits

- Direct connection from active equipment to backbone cabling via modular cassettes
- Easy deployment plus factory terminated confidence saving installation and network configuration time
- High grade and quality components used in the manufacturing process guaranteeing the product to the highest standard and uniformity
- Testing exceeds industry standards with 100% Visual, 100% ILM and 100% interferometer testing for complete confidence
- Manufactured in the UK providing rapid lead times
- Suitable for QSFP-40G-SR4 With 8 fibre(4x channel). 12 fibre and 24 fibre variants also available
- Multimode OM3, enhanced OM4 and OS2 fibre grades with a LSZH jacket
- MTP® patented elliptical guide pins are key to accurate mating alignment and determine the gender or the connector; male or female
- High Spring Force (HSF) MTP® connectors ensuring uniform alignment across 24x lanes and optimising the physical contact
- Choosing MTP® Elite provides performance for the most stringent of optical loss budget environments
- Removable MTP® housing for field change of polarity and gender (separate tool required for removal purposes)
- Switchable LC HD elite grade connectors are best for use with Lite Linke
 Cassettes (separate tool required for switching purposes)

Specification	
ELEMENT	CHARACTERISTIC
Fibre (ISO/IEC 60793)	OS2 = Yellow OM3 = Aqua OM4 = Heather Violet/Aqua
Cable (LSZH)	12F - 3mm OD Trunk + 2mm OD Tails 24F - 3mm OD Trunk + 2mm OD Tails
Housing (MTP® PRO)	OM3= Aqua, OM4 = Heather Violet/Aqua Single-mode = Green
Polarity	A, B or C
Operation Temperature	-40 ∼ +80°C
Installation Temperature	-10 ~ +70°C

Industry Standards Compliance

- Colour coding compliant to TIA/EIA-568-C.3 & ISO/IEC11801
- Connector specification to IEC-61754-7 & EIA/TIA-604-5
- LSZH jacket materials to IEC 60332 Parts 1 & 3
- Compliant to Directive 2002/95/EC (RoHS) and REACH SvHC
- The geometrical characteristics compliant to IEC-60793
- End Face Cleanliness compliant to IEC 61300-3-35

Application

- Data Centre Infrastructure
- Storage Area Network Fibre Channel
- · Parallel Optics
- 40Gbps, 100Gbps and emerging 400Gbps Protocols

MTP® PRO Enhancements

- Field Polarity change
- · Debris Reduction
- Field friendly gender configuration

*Please note, product specifications are subject to change in line with availability



Optical Fibre Specifications

Multimode Fibres

Multimode Fibres IEC 60793-2 ISO/IEC 11801 EN 50173 -1&2	Overall Bandwidth (MHz x km) 850nm 1300nm	Max. Link Length for 1 GBit/s (m) 850nm 1300nm (1000Base-SX) (1000Base-LX)		Max. Link Length for 10 GBit/s (m) 850nm 1300nm (10GBase-SR) (10GBase-LX4) (10GBase-SW)		(dl	attenuation 3/km) n 1300nm
50/125 um							
OM3	≥1500 ≥500	1000	600	300	300	<u>≤</u> 2.7	≤0.7
OM4 Laser Optimised	≥3500 ≥500	1000	600	550	300	<u>≤</u> 2.7	≤0.7

Single-mode Fibres

Single-mode Fibres IEC 60793-2 ISO/IEC 11801 EN 50173 -1&2	Chromatic Dispersion ————————————————————————————————————	Cut-off-Wave Length (cabled) (nm)	Point Discontinuity (dB)	Fibre Attenuation(dB/km) 1310nm 1380-1386nm 1550nm	Fibre Geometrical Properties (um) Mode-field Cladding Coating
9/125 um					
OS2(ITU-T G.652.D)	≥3.5 ≥18.0	<u>></u> 1260	<u><</u> 0.1	<0.34 <0.31 <0.22	9.2 ±0.4 125 ±1 245 ±5
OS2 (G.657.A2)	<u>≥</u> 3.7 <u>≥</u> 18.5	<u>≥</u> 1260	<u><</u> 0.1	≤0.38 ≤0.35 ≤0.25	8.8 ±0.4 125 ±1 245 ±5



Connector Performance

CONNECTOR MATING	INSERTION LOSS TYPICAL	INSERTION LOSS MAX	RETURN LOSS
MTP® PRO Multimode Elite	0.10dB	0.35dB	N/A
MTP® PRO Single-mode Elite	0.10dB	0.35dB	>60dB
LC Low Loss Multimode	0.08dB	0.15dB	N/A
LC Low Loss Single-mode	0.10dB	0.15dB	>55dB

LC Connector/Boot Options



LC High Density Switchable



LC High Density Simplex



LC Short Boots



LC Flex-Boot

Certificates



(Must be specified if to be used in conjuntion with Lite Linke Cassette)



Certificate Number 3927



MTP® is a Registered Trademark of US Conec

Kevlar® is a Registered Trademark of Dupont ™


Available Accessories



MTP® 1U CHASSIS



MTP® Modular Cassette



MTP® 3U CHASSIS



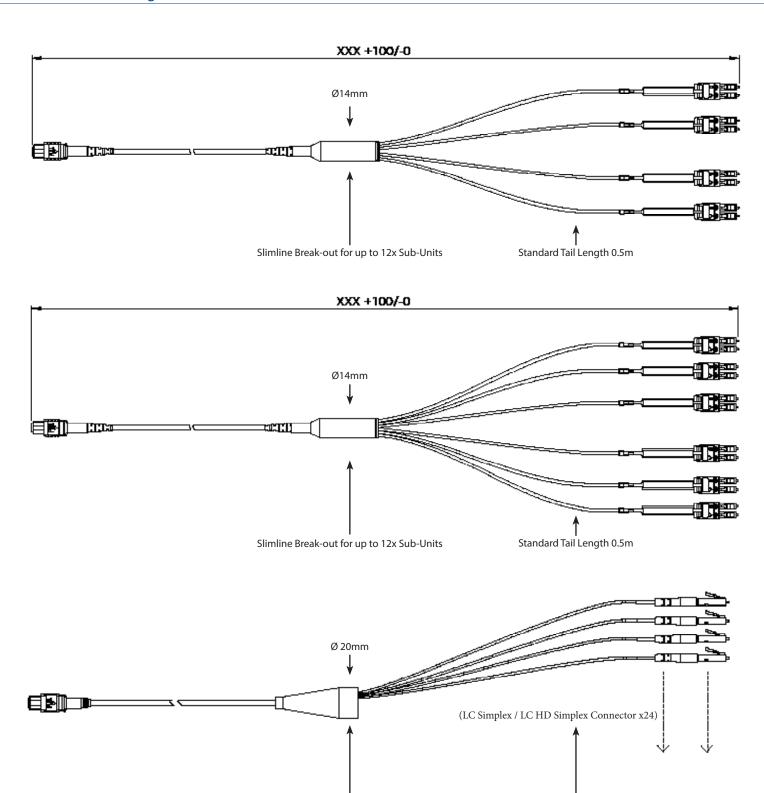
MTP® Cleaning Solutions



LC HD Switchable Uniboot



Technical Drawings



Maxi Break-out for up to 24x Sub-Units